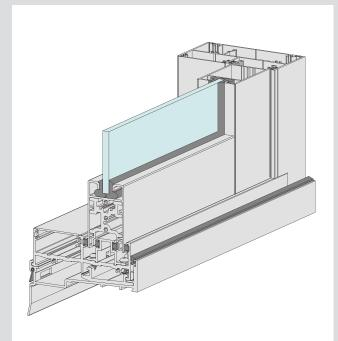
ARCHITECTURAL SERIES | SERIES 704T SlideMASTERTM SLIDING DOOR (TOP HUNG)






KEY FEATURES


- Top Hung Sliding Door system which offers a wheelchair compliant sill in accordance with Australian Standard ASI428.1 for wheelchair accessibility.
- The custom Centor E3 quad rollers are fully adjustable up and down when doors are in the frame and are capable of supporting panels up to 320kg.
- Tested for compliance with the relevant Standards.
- The extra strong multi hollow meeting stiles allow large sliding doors to be fabricated in high wind load areas, refer panel strength tables earlier in this Section.
- There are a large variety of door combinations (XF, FX, FXXF, XXF, FXX, FXXXXF and cavity sliding doors).
- Compatible with Centor S4 screens.
- Square clean lines with soft radius edges on internal meeting stile corners
- With the correct glass, glass size, seals, and hardware, Series 704T can achieve BAL40 certification.




For the ultimate architectural look the 704T head can be recessed during installation for a minimal appearance.



The sill incorporates
"Top Hat" feature which
fills the recess in the sill
to ensure disability access
and minimise the risk
of trips and falls - door
panels glide over this rail.



Can be installed with a FlowTHRU™ drain for the ultimate flush threshold solution.



Doors run on heavy duty overhead rollers, delivering smooth, reliable operation

Max panel weight: 320kg

GENERAL

Max Frame Height* 3300mm

Max Panel Width* 2500mm

Max Glass Thickness 24mm

Frame Depth Various

ENERGY

UW Range 3.0-6.2

SHGC Range 0.21-0.66

WEATHER

Maximum Water 300 Pa. (35mm Sill)

450 Pa. (55mm Sill)

ACOUSTICS**

6.38mm Lam Rw30 (0;-1)

10.38mm Lam

10.5mm VLam Hush™ Rw33 (0;-2)

24.38mm IGU with 6.38mm lam Rw33 (-1;-3)

24.38mm IGU with 10.38mm lam Rw35 (0;-2)











*Dimensions subject to individual site conditions. *** Based on tests carried out on the standard Series 704 door BAL-40 compliance may limit glass options. Maximum glass size for BAL-40 products is 5m².

elevate a luminium.com.au/704T